Friedrich® FDTG Series High Efficiency Non-Condensing Tankless Gas Water Heaters

EASY INSTALLATION

- · Industry Leading! 43' vent run capability
- Enhanced design up to 10% smaller to fit in even more places than before
- Enhanced design up to 22% lighter making oneperson installs even easier

READY FOR RETROFITS

- Industry Best! 1/2" side to side clearance allows you to safely work in spaces the competition can't
- 1/2" Gas line compatibility up to 24 ft (subject to local code)

 Universal Venting Compatibility with UBBINK, Metal Fab, and Rainbow venting for easier tankless to tankless replacements

KEY FEATURES

- Exclusive! Hot-start Programming™ ensures the unit is in a ready state between back-to-back usage, minimizing any cold water bursts
- Built-in Wi-Fi powered by EcoNet® technology for direct control from your device (on select models)
- LeakGuard® All-inclusive leak detection and prevention system that detects any leak that comes from the unit (on indoor Wi-Fi models)



Indoor DV

Outdoor

FDTG Series Models

Indoor & Outdoor Models 11,000-199,900 BTU/h Natural Gas and Liquid Propane Models*

*Swap P for N in model number for Liquid Propane model





These products meet a stringent set of our internally defined sustainability standards.



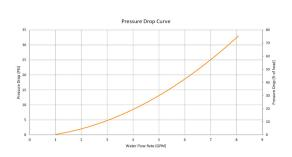








Clearances				
Top / Bottom	12"			
Front	1/2"5			
Sides	1/2"			
Back / From Vent Pipe	0"			



¹ Based on simultaneous showers using 2.0 GPM flow rate pre-mixed with cold water line. Flow rates vary depending on temperature of incoming cold water and water heater set temperature. Refer to 9 zone ground water temperature map for accurate sizing. ² For indoor application, this is the temperature of outdoor intake air. ³ Manifolds with standard RJ11 communication cables. ⁴1 ratif freeze is on and combustion is on, total W will be 217W (85+132). ⁵ Recommended 24" clearance for service.

Specifications

Friedrich Model Number			INDOOR		OUTDOOR				
		FDTG- 70DVLN-3	FDTG- 84DVLN-3	FDTG- 95DVLN-3	FDTG- 70XLN-3	FDTG- 84XLN-3	FDTG- 95XLN-3		
Built-in LeakGuard™ Model Number				FDTG- 95DVELN-3 (Wi-Fi Model)			FDTG- 95XELN-3 (Wi-Fi Model)		
Gas Input	MAX	160,000	180,000	199,900	160,000	180,000	199,900		
Rate (BTU/h)	MIN	11,000	11,000	11,000	11,000	11,000	11,000		
Uniform Energy	Factor (UEF)	0.82							
Hot Water Flow	MAX (35°F)	7.0	8.4	9.5	7.0	8.4	9.5		
Rate Capacity - Gallons Per	45°F Rise	6.0	6.7	7.4	6.0	6.7	7.4		
Minute (GPM)	67°F Rise	4.1	4.5	5.0	4.1	4.5	5.0		
Number of B	athrooms1	2-3	3	3-4	2-3	3	3-4		
Temp. F	Range		,	100°F -	140°F		1		
Temp. Setting	from Factory		120°F						
High Temp. Availa		No							
Freeze Pr	otection	-30°F Air Intake², -4°F Ambient							
Heat Exchang	er Material	Primary: Copper							
Minimum Acti	vation Flow	0.4 GPM							
Minimum Cont	inuous Flow	0.26 GPM							
Maximum	Altitude	7,800 ft.							
Ultra Low NOx		Meets 14 ng/J NOx requirements - SCAQMD Rule 1146.2 compliant							
Warra	Warranty		15 Year Heat Exchanger 5-Year Parts 1-Year Labor						
Heig	ht	24.2" 20.75"							
Wid	th		13.5"		13.5"				
Dep	th	10.27" 9.4"							
	Weight (Lbs.) 46.5			42					
	am. Allowed 3" by 5"CONCE			TRIC N/A					
Max. Single Vent pipe			43 ft. N/A						
Approved Manufac		Metal Fab, Rainbow, UBBINK							
Manifold ((max. u		6 Units ³							
Contr	ols	Built-in digital display External Remote (Included)				ncluded)			
Power S	upply	120V 60Hz							
Max. P Consum		85W (Normal use), 0.7 Amps 132W (Antifreeze), 1.1 Amps 3.5W (Standby), 0.03 Amps ⁴							
Gas Conr	Gas Connection 3/4" NPT			NPT					
Hot Water C	t Water Connection 3/4" NPT								
	Makan Oannastian				0 / / " NDT				

Cold Water Connection 3/4" NPT

All models are available in Natural Gas or Propane (LP). For Propane replace the N with P for LP model.



U.S. Ground Water Temperature Zone Map



Average Flow Rates (GPM) by Application

Low Flow Faucet	0.5
Bathroom Faucet	1
Kitchen Faucet	1.5
Shower	2
Dishwasher	2
Washing Machine	3

Flow rates may vary.

Flow Rate Capacity Table by Zone (Gallons Per Minute - GPM)

Use the U.S. Ground Water Temperature Map to locate your zone. Then use the Flow Rate Capacity Table to determine model flow rate by zone. Flow rates calculated for tankless set temperature of 120°F with a mixed shower temperature of 105°F. Ground water temperatures vary seasonally.

MODEL#	Zone 1 37°F	Zone 2 42°F	Zone 3 47°F	Zone 4 52°F	Zone 5 57°F	Zone 6 62°F	Zone 7 67°F	Zone 8 72°F	Zone 9 77°F
FDTG-95	4.0	4.3	4.6	4.9	5.3	5.7	6.3	6.9	7.7
FDTG-84	3.6	3.8	4.1	4.4	4.8	5.2	5.7	6.3	7.0
FDTG-70	3.2	3.4	3.7	3.9	4.2	4.6	5.0	5.6	6.2

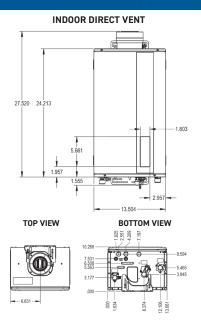
Venting

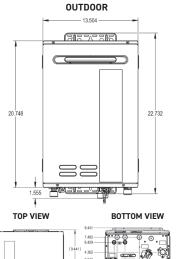
SINGLE UNIT: MAX. EQUIVALENT VENT LENGTHS - STRAIGHT PIPE				
Number of 90 Elbows Max Length 3" / 5" straight pipe				
0	43 ft. (13.1 m)			
1	41.5 ft. (12.6 m)			
2	38.5 ft. (12.2 m)			
3	34 ft. (11.7 m)			
4	28 ft. (11.3 m)			
5	20.5 ft. (10.8 m)			
6	11.5 ft. (10.4 m)			

6	11.5 ft			
Min. Vent Length Straight Pipe				
Number of 90° Elbows	Min. Length 3"/5" pipe			
1	1.0 ft (0.3 m)			

Equivalent Ft. of Elbows			
	3"/5"		
90° Elbow	1.6 ft.		
45° Elbow	9 in.		

Venting Materials Allowed: 3-in./5-in. (7.6-cm/12.7-cm) UL-approved Category III Stainless Steel vent materials or water heater manufacturer-approved vent material (MetalFab, UBBINK, and Rainbow)





Hanging bracket is included with water heater.

Parts & Accessories

Recirculation Pump	Pipe Cover	Horizontal Vent Termination Twin Pipe System	Concentric Vent Termination Twin Pipe System	AllClear® Water Treatment System	Isolation Valve Kit	Manifold Cables
AP17920	FDTG20330AJ	FDTG20231-2	FDTG20211	FDTG20251	FDTG20326	RCPN-AMP03- 0013111101-0003 (48")

In keeping with its policy of continuous progress and product improvement, Friedrich reserves the right to make changes without notice.

Friedrich Water Heating • 1115 Northmeadow Parkway, Suite 100 Roswell, Georgia 30076 • www.friedrich.com